MILLENIUM FREESCALE™ FS1248 SERIES

PRODUCT FEATURES:

- » Surface mount wall or ceiling; 15"W×53"H×8"D
- » Marine grade aluminum baseplate
- » Round or Triangle 100% DR acrylic lens options with multiple Lens Frames
- » UL certified IP65 per IEC 60598



PROJECT INFORMATION					
Job Name					
Fixture Type					
Catalog Number					
Approved by					
,					

SPECIFICATIONS

BASEPLATE: Die-formed marine grade aluminum; welded corners. Baseplate provided with six-point mounting holes, one wireway hole — see Cross Section/Details. TGIC Polyester powder coat — 5-stage pre-treatment; Salt spray test: 1,000 hours.

REFLECTOR: Die-formed marine grade aluminum. Full reflector/wire cover – 92% reflectivity.

LENS: UV-stabilized, high impact resistant, pressure formed pearlescent 100% DR acrylic. Nominal thickness .125". Lens secured in place by lens frame and sealed to baseplate with closed cell silicone gasket.

LENS FRAME/CROSS BARS: Marine grade aluminum; secured to baseplate with tamper-resistant stainless steel Torx® with center pin fasteners. Cross bars nominal thickness .25". Post assembly TGIC polyester powder coat — 5-stage pre-treatment; Salt spray test: 1,000 hours. Optional perf insert 30% open, stainless steel. See Ordering Information for standard, optional, architectural, and custom finishes.

HARDWARE: Six stainless steel Torx® T-20 with center pin fasteners. Internal brackets and fasteners are non-corrosive. Surface Conduit Adapter (SCA) accessory — stainless steel trim frame assembly with integral J-box; finished to match lens frame (not available with CA finish). Water-tight conduit fittings supplied by others. Rough Service Adapter (RSA) accessory — stainless steel plate (adds .625" height) finished to match lens frame (not available with CA finish). Stainless steel fasteners provided for mounting fixture to RSA or SCA.

ELECTRICAL: Available 3000K, 3500K, 4000K and 5000K color temperatures, 82 CRI. 120-277VAC, or 347VAC 50/60Hz electrical input with serviceable high power factor electronic, constant-current driver (<20% THD, >0.95 PF). Standard 0-10V dimming with 1-100% range and dim-to-dark capabilities (non dim-to-dark with 347V); 330μA max. source current. Consult factory for fluorescent option.

SENSOR & CONTROLS: Optional sensor available with compatible third party controls. To see the full list of compatible controls, click here.

INSTALLATION: Standard six-point mounting required for Peace of Mind Guarantee®.

PHOTOMETRICS: Photometry tested to the IESNA LM-79-08 standard by an ILAC/ISO17025 accredited laboratory. For photometric information, go to www.kenall.com.

WARRANTY: limited five (5) year LED warranty. Peace of Mind Guarantee against breakage.

LISTINGS: Luminaire certified to UL standards by Intertek Testing Labratory for Wet Locations. ETL certified IP65 per IEC 60598. .



Model



Lens Type



Finish

I FNS FRAME

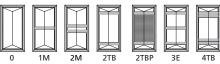
ORDERING INFORMATION (Ex: FS1248T-2TB-PIA-MW-90L40K-1-277-FS)

Lens Frame

Model FS1248R Round FS1248T Triangle Lens Frame	Finish BR Bronze CS Cool Satin Aluminum DB Dark Bronze FG Forest Green	Voltage 120 120 Volts 277 277 Volts 347 347 Volts DV 120-277 Volts	
0 No Bars 1M One Bar — Middle 2M Two Bars — Middle 2TB Two Bars — Top & Bottom 2TBP Two Horizontal Bars w/Perf 3E Three Bars — Even Spaced	rotest Green LG Light Gray MB Matte Black MW Matte White WS Warm Satin Aluminum CC Custom Color (Consult factory)	Options FS Single Fuse & Holder (n/a with 347V) PH Phillips Head Fasteners PC Photo Control with deep housing surface adapter (n/a with DV)	
4TB Four Bars – Top & Bottom Lens Type PIA Pearlescent High Impact 100% DR Acrylic MPA Matte Pearlescent High Impact 100% DR Acrylic	Lamp Type 90L30K 90 Watt 3000K LED 90L35K 90 Watt 3500K LED 90L40K 90 Watt 4000K LED 90L50K 90 Watt 5000K LED	Accessories SCA Surface Conduit Adapter RSA Rough Surface Adapter	

Lamp Type







Voltage

Options

Accessories

ullet n/a with option(s) that require deep housing surface adapter

MILLENIUM FREESCALE™

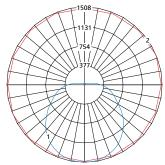
FS1248 SERIES - Technical Data

PERFORMANCE

	Initial Delivered Lumens				
Lamp Type	@ 25°C	Efficacy (lm/W)	Input Power (W)	Drive Current (mA)	Estd. L70 LED Life (Hrs)
90L30K	7,016	72	98	94	60,000
90L35K	7,233	74			
90L40K	7,480	76		34	00,000
90L50K	7,779	79			

Displayed info is for PIA lens only. Infor subject to change. Visit www.kenall.com for IES files and additional information.

Model: FS1248T-2TB-PIA-MB-90L40K-DV



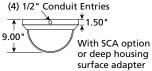
Maximum Candela = 1508 Located At Horizontal Angle = 22.5, Vertical Angle = 5

1 - Vertical Plane Through Horizontal Angles (22.5-202.5) (Through Max. Cd.)
 2 - Horizontal Cone Through Vertical Angle (5) (Through Max. Cd.)

DIMENSIONAL DATA

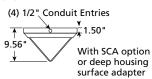
FS1248R CROSS SECTION





FS1248T CROSS SECTION





BACK VIEW

