#### HERCULUX™

#### **H1212 SERIES – MEDIUM PROFILE HOUSING**

#### PRODUCT FEATURES:

- » Surface mount wall (H1212EM), ceiling or wall (H1212FM); nominal 12"W×12"H ×7"D
- » Eyelid or full face options
- » Heavy die-cast aluminum housing
- » UV-stabilized, injection molded polycarbonate lens
- » Stainless steel Torx® fasteners





H1212FM H1212FM

# PROJECT INFORMATION Job Name Fixture Type Catalog Number Approved by

#### **SPECIFICATIONS**

HOUSING: One-piece heavy duty die-cast, low-copper aluminum housing. Housing flange interlocks around lens producing maximum moisture deflection and resistance to prying. Housing provided with four standoff mounting holes. One 3/4" IPS tapped hole on back of housing. Two 3/4" IPS tapped and plugged holes on sides of housing – see Cross Section/Details. Standard housing in dark bronze TGIC polyester powder coat – 5-stage pre-treatment.

REFLECTOR: High reflectance painted aluminum.

LENS: One-piece wraparound lens (UV-stabilized, high impact, virgin injection molded polycarbonate). Smooth exterior, prismatic interior. Nominal thickness: 0.125".

EYELID: High-impact resistant, UV-stabilized injection molded opaque dark bronze polycarbonate. See Ordering Information for optional finishes to match housing.

GASKET: Die-cut closed cell neoprene gasket seals die-cast housing to mounting surface. Lens inset into housing and sealed to integral ledge with one "O" ring closed cell silicone gasket.

HARDWARE: Four captive stainless steel Torx® T-20 with center pin fasteners secure lens/eyelid to housing. Shoulder fastener design and washer prevent lens/eyelid stress due to over torquing.

ELECTRICAL: Available in 3500K, 4000K, and 5000K color temperatures, 80 CRI. 120-277VAC or 347VAC, 50/60Hz electrical input with high power factor electronic, constant-current driver (>.90 PF). Standard 0-10V dimming with 1-100% range; maximum driver source of 200 μA. Optional embedded microwave motion sensor (MS) has factory default settings of 20 minute time out, dims down to 30%

SENSOR & CONTROLS: Optional sensor available with compatible third party controls. To see the full list of compatible controls, click here.

INSTALLATION: Standard four-point mounting required for Peace of Mind Guarantee®.

PHOTOMETRICS: Photometry tested to the IESNA LM-79-08 standard by an ILAC/ISO17025 accredited laboratory. For additional photometric data, please go to www.kenall.com.

WARRANTY: Limited five (5) year LED warranty. Peace of Mind Guarantee against breakage.

LISTINGS: Luminaire is certified to UL Standards by Intertek Testing Laboratory for Wet Location. Luminaire tested to an IK10 impact protection rating per IEC 60068-2-75:1997-08.







#### ORDERING INFORMATION (Ex: H1212FM-PP-MB-50L40K-DV)

Model	Lens Type PP	Finish	Lamp Type 	Voltage	Options	Accessories
Model	valid (wall mount only)		Lamp Type 151 25V 15 W/5# 2500V IED (U12125)	M only)	Options	ckup (n/a with 501 n/a with 247\/)

H1212FM Full Face

# Lens Type

Pearlescent Polycarbonate

#### Finish

Dark Bronze DB MB Matte Black MW Matte White Light Grav I G

SL Silver FG Forest Green

Custom Color (Consult factory)

15 Watt 4000K LED (H1212EM only) 15L40K 15L50K 15 Watt 5000K LED (H1212EM only) 25L35K 25 Watt 3500K LED

25L40K 25 Watt 4000K LED 25L50K 25 Watt 5000K LED

50 Watt 3500K LED (H1212FM only) 50L35K 50L40K 50 Watt 4000K LED (H1212FM only) **50L50K** 50 Watt 5000K LED (H1212FM only)

### Voltage

for current product details. ©2024 Kenall Mfg. Co.

120 120 Volts 277 277 Volts **347**‡ 347 Volts  LED Emergency Battery Backup (n/a with 50L, n/a with 347V)

MS† Motion Sensor (n/a with 347V)

BPC' Photo Control - Button type (120 or 277V only)

Single Fuse & Holder

OMS\*† Quick Mount System (n/a with H1212EM, n/a with 347V) -Damp Location Only

(Mounting base ordered separately - see Accessories)

#### Accessories

FS

**9100C** Quick Mount System Mounting Base – for use with QMS option fixtures (n/a with H1212EM, n/a with 347V)

- † LEL & QMS options n/a in conjunction, LEL & MS options n/a in conjunction
- ‡ n/a with BPC
- \* n/a with 347 or DV Voltage type



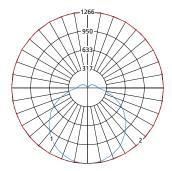
## HERCULUX™

### H1212 SERIES - MEDIUM PROFILE HOUSING

PERFORMANCE	Initial Delivered Lumens					
Model	Lamp Type	@ 25°C	Efficacy (lm/W)	Input Power (W)	Drive Current (mA)	Estd. L70 LED Life (Hrs)
	15L35K	1644	87	19	75	100,000
	15L40K	1644	87	19	75	100,000
114242514	15L50K	1792	94	19	75	100,000
H1212EM	25L35K	2411	85	28	63	85,000
	25L40K	2411	85	28	63	85,000
	25L50K	2628	92	28	63	85,000
	25L35K	3026	107	28	58	100,000
	25L40K	3026	107	28	58	100,000
114242EM	25L50K	3298	117	28	58	100,000
H1212FM	50L35K	5054	93	54	117	85,000
	50L40K	5054	93	54	117	85,000
	50L50K	5509	102	54	117	85,000

Information subject to change. Visit www.kenall.com for IES files and additional information.

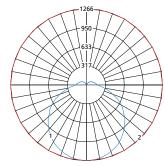
Model: H1212EM-PP-MW-25L40K-DV



 $\mbox{Max Candela} = 650 \mbox{ Located At Horizontal Angle} = 0, \mbox{Vertical Angle} = 75$ 

— 1 - Vertical Plane Through Horizontal Angles (0-180) (Through Max. Cd.)
— 2 - Horizontal Cone Through Vertical Angle (75) (Through Max. Cd.)

Model: H1212FM-PP-MW-50L40K-DV

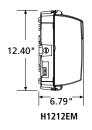


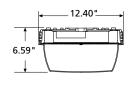
Max Candela = 1266 Located At Horizontal Angle = 0, Vertical Angle = 0

— 1 - Vertical Plane Through Horizontal Angles (0-180) (Through Max. Cd.)
— 2 - Horizontal Cone Through Vertical Angle (0) (Through Max. Cd.)

#### **DIMENSIONAL DATA**

#### CROSS SECTION / DETAILS







# BACK MOUNTING VIEW 9.50" (4) .28" Dia. Mounting K.O. (2) 3/4" IPS Tapped & Plugged Holes (1) 3/4" IPS Tapped Hole

