PROJECT	Job Name	Catalog Number	
INFORMATION	Fixture Type	 Approved by	

# MILLENIUM STRETCH™

# **MLRS12 SERIES - INDIVIDUAL**

#### PRODUCT FEATURES:

- » 12" linear surface mount luminaire
- » Extruded aluminum housing with decorative end caps
- » Low-profile -ADA compliant
- » Suitable for Damp Location environments



Rounded End Cap

Reveal End Cap

#### **SPECIFICATIONS**

HOUSING: Extruded marine grade aluminum body with die-cast aluminum end caps. TGIC polyester powder coat finished – 5-step pre-treatment. See Ordering Information for available finishes.

OPTIC: UV-Stabilized, high-efficiency diffused polycarbonate with smooth exterior and linear prismatic interior. Lens securely positioned in body channels and endcaps, locked into place with concealed tamper-resistant Torx® T-20 with center pin fasteners.

END CAPS: Marine grade die-cast aluminum. Three styles available: Flat, Rounded and Reveal. Conduit and "Wiremold™ ready" knockouts visible only from interior of end cap (Flat and Rounded styles only).

HARDWARE: Stainless steel, tamper-resistant Torx® T-20 with center pin fasteners secure lens in housing body's lens channel (four on 48" length; eight on 96" length).

LED MODULE: Serviceable mid-power LED array. Minimum 80 CRI standard (R9>0), consult factory for optional 90CRI (R9>50). Maximum three-step MacAdam ellipse variation. See Ordering Information for available color temperature options.

DRIVER: 120-277VAC or 347VAC, 50/60Hz electrical input with serviceable constant-current driver (<20% THD, >0.90 PF). Minimum 85% driver efficiency. Standard 0-10V dimming with 1-100% range and dim-to-dark capabilities; 0.4mA maximum source current.

SENSOR & CONTROLS: Available with compatible third party controls. To see the full list of compatible controls, click here.

INSTALLATION: Surface ceiling, vertical or horizontal wall, corner mount (CMB) or suspended pendant mounting (PM). Standard four-point mounting (eight-point on 96") recommended. Suitable for -30°C to 40°C ambient environments, unless otherwise noted.

WARRANTY: Limited ten (10) year LED warranty.

LISTINGS: Luminaire is certified to UL Standards by Intertek Testing Laboratory for Damp Location - covered ceiling mount. See Options for Wet Location - covered ceiling mount. Corner, horizontal wall and pendant mount installation - Damp Location only. ADA compliant.







## ORDERING INFORMATION (Ex: MLRS12-48-R-MW-PP-67L40K-DCC-DV-LEL)

Model	Length	End Cap	Finish	Lens	Lamp Code	Driver	Туре	Voltage	Options	Accessories
MLRS12				PP			CC		_	
	Length	1		Lens		Drive	r Type			
	48	4'		<b>PP</b> Pea	rlescent Polycarbonate	DCC	0-10V Di	mming Constar	nt Current	
	96	Two 4' (factory connected)	)		•					
	, , , , , , , , , , , , , , , , , , , ,			Lamp Code		Input Voltage				
	End Ca	ins		45L35K	45 Watt 3500K LED	DV		7 VAC, 50/60Hz		
		Rounded		45L40K	45 Watt 4000K LED	347	347 VA			
		Flat		45L50K	45 Watt 5000K LED	347	317 1710	c, 00112		
	-	Reveal		67L35K	67 Watt 3500K LED	Optio	nc			
	11.4	reveal		67L40K	67 Watt 4000K LED	CDF		e Diffuser Faste	narc	
	Finish			67L50K	67 Watt 5000K LED		LEL Integral 10W Emergency Battery Backup (4' length only, (			
		Matte White		90L35K	90 Watt 3500K LED	LEL			e, n/a with 347V)	r length only, o e minimum
						DII		J 1		
		Matte Black		90L40K	90 Watt 4000K LED	PH		Head Fastener		d / 2d 148 / 3
		Light Gray		90L50K	90 Watt 5000K LED	PM§				others; n/a with WL option)
	CC	Custom Color (Consult Fac	tory)			WL	Wet Lo	cation Rating (	covered ceiling only)	
						Accessories				
						CMB		Mount Bracket	(n/a with WL option	)
						CIVIDS	Conner	WOULL DIGCKEL	(III a WILL WE OPLION	/

§ PM and CMB not available in conjunction



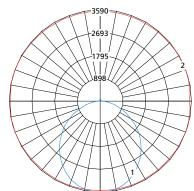
# MILLENIUM STRETCH™

# **MLRS12 SERIES**

PERFORMANCE	Initial Delive	red Lumens			
Lamp Type	@ 25°C	Efficacy (lm/W)	Input Power (W)	Drive Current (mA)	Estd. L70 LED Life (Hrs)
45L35K	4666	93	50	100	175,000
45L40K	4975	99	50	100	175,000
45L50K	5173	103	50	100	175,000
67L35K	6689	90	74	75	175,000
67L40K	7131	96	74	75	175,000
67L50K	7416	100	74	75	175,000
90L35K	8548	85	101	100	175,000
90L40K	9113	91	101	100	175,000
90L50K	9477	94	101	100	175,000

Visit www.kenall.com for IES files and additional information. Information is subject to change without notice.

## Model: MLRS12-48-F-MW-PP-90L40K-DCC-DV

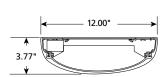


Maximum Candela = 12851 Located At Horizontal Angle = 15, Vertical Angle = 5

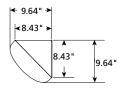
1 - Vertical Plane Through Horizontal Angles (15-195) (Through Max. Cd.)
2 - Horizontal Cone Through Vertical Angle (5) (Through Max. Cd.)

## **DIMENSIONAL DATA**

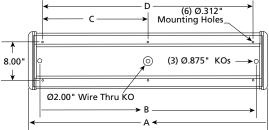
## CROSS SECTION/DETAILS



# CORNER MOUNT BRACKET







MOUNTING HOLES

Nominal Four Foot Fixture Legend								
End Cap	Α	В	C	D				
R	51.132	46.312	22.500	45.000				
F	49.308	46.312	22.500	45.000				
RV	53.840	46.312	22.500	45.000				